



Figures 1 and 2. Church of the Assumption, south elevation. March 2009. (Photographs by author)



Figure 3. Church of the Assumption, south and east elevations. March 2009. (Photograph by author)



Figure 4. Church of the Assumption, upper portion of the primary facade. March 2009. (Photograph by author)




Figure 5. Church of the Assumption, south elevation entrance. March 2009. (Photographs by author)

Figure 6. Church of the Assumption, spire atop square tower of south elevation. March 2009. (Photographs by author)






Figure 7. Church of the Assumption, north elevation, apse-end of the church. March 2009. (Photographs by author)





Figures 8 and 9. Church of the Assumption, historic images of the interior. (Photograph courtesy of the Philadelphia Archdiocesan Historical Research Center)




Figure 10. Church of the Assumption, historic images of the exterior. (Photograph courtesy of the Philadelphia Archdiocesan Historical Research Center)